Can we talk?

Facilitating dialogues with gifted students



Dr. Jennifer Groman Ashland University

jgroman@Ashland.edu


SENG Mini-Conference August 11, 2018 Columbus Ohio

Let's Talk Volunteers. I need 8 people who are:

- A. Willing to talk
- B. Willing to listen
- C. Willing to do A and B at the same time

Inside the Circle

- Put your name on your "table tent"
- Put a small, simple symbol of something that you love to do when you're not working
- Feel free to talk softly and/or introduce yourself to others near you in the circle while Jennifer speaks to those
 Outside the Circle



Outside the circle Here are some things to look for:



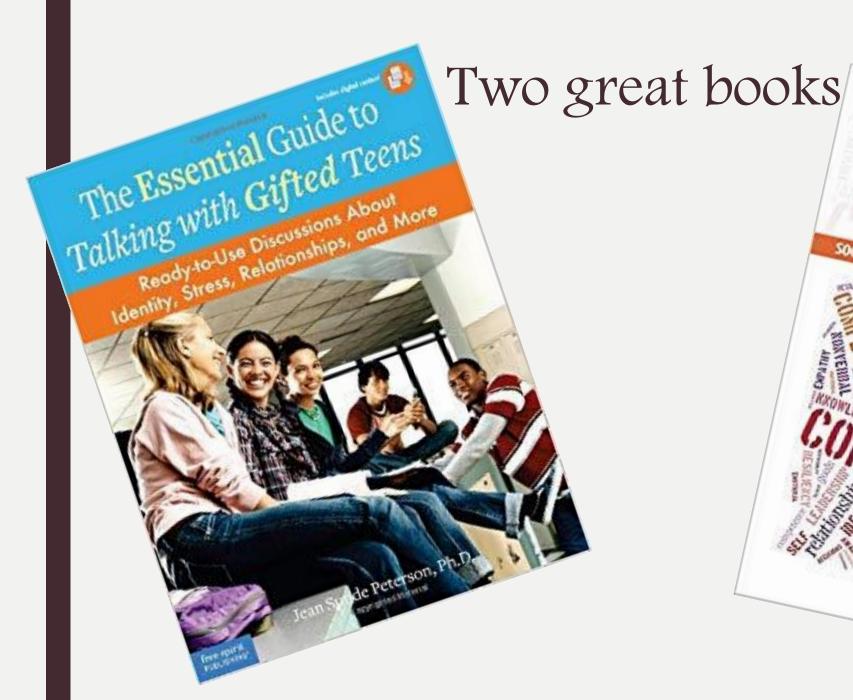
- How does the facilitator:
 - establish group trust?
 - keep the group focused?
 - keep her role as facilitator and not move into "teacher" role?
- What preparations were needed on the part of the facilitator to hold this dialogue?
- What topics arise during the discussion that might make for good discussion topics in future dialogues?
- What skills are present in the dialogue participants?
- What skills might the facilitator work on with dialogue participants in the future?

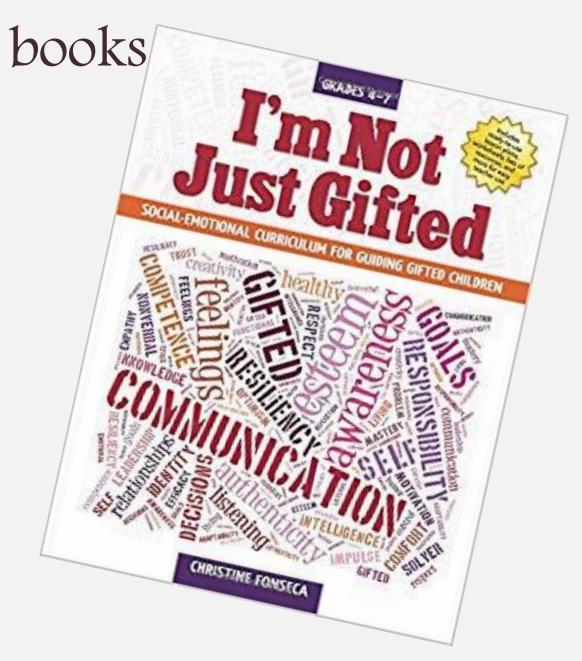
The Dialogue Activity

- Introductions and Rules of Engagement
- "Hook" activity
- Invitation to share out
- Recap and next steps for The Dialogue Group
- Closing The Circle

Let's Talk

- How did the facilitator:
 - establish group trust?
 - keep the group focused?
 - keep her role as facilitator and not move into "teacher" role?
- What preparations were needed on the part of the facilitator to hold this dialogue?
- What topics arose during the discussion that might make for good discussion topics in future dialogues?
- What skills were present in the dialogue participants?
- What skills might the facilitator work on with dialogue participants in the future?






The
Essential
Guide to
Talking
With
Gifted
Teens

Contents		Proud or Arrogant? / 195	
	•••••••••••••••••	Happy / 197	
		Loss and Transition / 199	
List of Dame decite D		Divorce / 203	
List of Reproducible Pages / v	Sensitivity and Safe Havens / 95	Family Gatherings / 206	
Preface / vi	Procrastination / 99		
Introduction 1	Substance Abuse / 101	Dark Thoughts, Dark Times / 208	
	Cyber-Networking / 104	Eating and Not Eating / 214	
About This Book / 1	Pages Dalatian 1.1	Cutting and Other Self-Harm / 218	
The Nuts and Bolts of Group Work / 5	Focus: Relationships 107	De sees Pereriles	_
Leading the Sessions / 9	General Background / 108	Focus: Family 220	2
About the Sessions / 15	General Objectives / 108	Conoral Rackground / 221	
Getting Started / 17	The Sessions	General Background / 221	
A Note for Parents / 20	Friends / 109	General Objectives / 222	
T1	Being Social /113	The Sessions	
Focus: Identity 25	Authority / 118	Family Communication Style / 223	
General Background / 26	Who Can We Lean On? / 122	Family Values / 228	
General Objectives / 27	Getting What We Need / 124	Family Roles / 230	
The Sessions	Gossip, Cyber-Aggression,	Becoming Separate—But Staying	
Developing—Similarly and Uniquely / 28	and Other Bullying / 128	Connected / 233	
What Does Gifted Mean? / 31	Relationships with Parents / 132	Making Predictions / 236	
Self in Perspective / 35	Relationships with Siblings / 137	8	
Façade, Image, and Stereotype / 39	Relationships with Teachers / 139	Focus: The Future 239	9
Intensity, Compulsivity, and Control / 42	Male and Female / 143	······································	··
Learning Styles / 45	They're Going Out Now / 146	General Background / 240	
Perfectionism / 48	Sexual Harassment / 149	General Objectives / 240	
More Than Test Scores and Grades? / 52	Sexual Behavior / 151	The Sessions	
Understanding Underachievement / 55	Sexual Aggression / 155	What Is Maturity? / 241	
Giving Ourselves Permission / 60	Violence in Relationships / 160	Satisfaction in Life / 243	
Self-Esteem / 63	Marriage and Partnership / 163	Attitudes About Work / 245	
Conformity / 67	Tolerance, Compassion, and Altruism / 166	Future Lifestyle and Gender	
Influencers / 69		The state of the s	
Playing / 72	Focus: Feelings 170	Expectations / 248	
Being an Interesting Story / 75	General Background / 171	Choosing a Career / 252	
When We Need Courage / 78	General Objectives / 171	Asking "Dumb" Questions	
A Question of Values / 80	The Sessions	About College / 258	
Lonely at the Top / 84	Mood Swings and Mood Range / 172	Anticipating Change / 261	
	Sensitivity to Fairness / 175	When and If I'm a Parent / 263	
Focus: Stress 86	Disappointed / 177		
Canonal Radioners 1 / 07	A Sense of Humor / 179	Final Session 26	5
General Objectives / 88	Angry! / 181	T 1: / 000	•
General Objectives / 88 The Sessions	Anxious and Afraid / 186	Ending / 266	
Sorting Out Stress / 89	The Dark Side of Competition / 191		
Coping with Stress / 92	When We Were at Our Best / 193	Recommended Resources / 270	
coping with ottess / 92	The reference out best / 170	Index / 278	
v l		About the Author 282	

Dr. Peterson also has:

The Essential Guide to Talking with Teens

Ready-to-use Discussions for School and Youth Groups



I'm not just gifted

Table of Contents

Acknowledg	ements	i2
ntroduction	1	xi
ection 1:	Overview and Essential Understanding	
Chapter 1	Understanding the Social and Emotional Lives	
	of Gifted Children: A Primer	
Chapter 2	The Case for Affective Curriculum	7
Chapter 3	Embedding Affective Curriculum Into the Classroom	9
Chapter 4	Evidence-Based Design and Lesson Overview	
	Social-Emotional Curriculum	
or Guidin	g Gifted Students	
	Unit I: So I'm Gifted What Does That Mean?	21
	Lesson 1: The Meaning of Giftedness	23
	Lesson 2: Not Just Gifted	27
	Lesson 3: Great Expectations	30
	Lesson 4: The Story of My Life	33
Chapter 6	Unit II: Don't Forget About Emotional Intelligence	25
•	Lesson 5: Soaring With Strengths	37
	Lesson 6: Am I Afraid?	<i>57</i> ⊿1
	Lesson 7: Being Mindful	41
	Lesson 8: Understanding Emotions	47
	Lesson 9: My Emotional Vocabulary	1/ 51
	Lesson 10: My Hula Hoop) I 5 /i
	Lesson 11: Understanding Triggers) 1 57
	Lesson 12: How Mad Am I?)/. 60
	Lesson 13: Being a Creative Problem Solver	53
CL	II bill Dale was a second	
Chapter 7	Unit III: Daily Habits for Successful Living	57
	Lesson 14: The Person in the Mirror	69
	Lesson 15: I Think I Can	73
	Lesson 16: I'm Proud of	77
	Lesson 17: Failure Isn't the End	79
	Lesson 18: Responsible or Not	32

	Lesson 19: The Art of Making Decisions		
	Lesson 20: Let's Relax 89		
	Lesson 21: Overloaded		
	Lesson 22: This Is Stressing Me Out!		
	Lesson 23: A Stroll Through My Stress		
,	Lesson 24: All About Balance		
Chapter 8	Unit IV: The Art of Bouncing Back		
	Lesson 25: New Perspectives		
	Lesson 26: 101 Roads		
	Lesson 27: The Art of Gratitude		
	Lesson 28: Me and My Friends		
	Lesson 29: Don't Assume		
	Lesson 30: My Cheer Squad		
	Lesson 31: Do You Understand Me?		
	Lesson 32: Communication Roadblocks		
	Lesson 33: Learn to Listen		
	Lesson 34: Attributes of a Leader		
	Lesson 35: The Sum of Its Parts		
Chapter 9	Unit V: Cultivating Your Talents and Passions		
	Lesson 36: Many Ways To Learn		
	Lesson 37: My Character and Qualities Inventory		
,	Lesson 38: Divergence		
	Lesson 39: Do What You Love		
	Lesson 40: I Am Enough		
	Lesson 41: Strengthening My Weaknesses		
	Lesson 42: Plan Ahead		
	Lesson 43: So Many Choices		
	Lesson 44: My Path		
	Lesson 45: Mission Possible		
inal Though	ts		
References			
ppendix: Standards Tables			
bout Christine Fonseca			

Let's Talk: Considerations

- Choosing students
- Scheduling a time, a place, and frequency
- Asking or notifying students, parents
- Gaining permission
- Choosing topics
- Choosing a space
- Your role as Facilitator
- The role of your School Counselor
- Starting out and Rules of Engagement
- Ending the group meetings

Let's Talk Topics.

What are some topics of interest to you?

What are some topics your gifted students need?

Themes and Topics Peterson Fonseca

- Identity
- Stress
- Relationships
- Feelings
- Family
- The Future

- So I'm Gifted What Does That Mean?
- Don't Forget About Emotional Intelligence
- Daily Habits for Successful Living
- The Art of Bouncing Back
- Cultivating your Talents and Passions

Dr. Peterson's General Guidelines

- We learn how to facilitate a group by doing it. You may want to do some research on listening and responding strategies.
- You do not have to be an expert on all topics.
- Relax and be flexible about the direction of the discussion.
- Be willing to model how to do an activity or how to respond, but only to facilitate replies too much sharing by the facilitator can actually inhibit responses.

- Enter their world respectfully.
- Check in periodically with group members about how they are feeling about the group.
- Incorporate student suggestions.
- Anything can be processed in the group. That means group members can discuss honestly what just happened in the present.
- Resist the urge to teach. Be one of the learners.

My thoughts on dialogues

- Put something in the center of the circle to focus on and "talk" to.
- Always start with simple rules of engagement. Always end the session with some sort of closure.
- Insist on confidentiality.
- Never allow anyone to talk someone who is not present.
- Work toward getting everyone to contribute without making it an issue

- Be sure about controversial subjects or simply don't discuss them. If you get in over your head, be honest:
 - "I think this is a good conversation to include the counselor on,"
 - redirect "let's go back to.." (an earlier point)
 - or speak to individuals afterward about talking to the counselor.

Can We Talk A Little More?

How else could you use dialogues in your current school situation?

Questions? Comments?

Circle of Trust

